

Profit from the Eagle Advantage®

Specification Sheet

Short Form Specifications

Eagle Hand Sink, model HSA-10-FDP. Constructed of type 304 stainless steel, all-welded with deep-drawn positive drain sink bowl, inverted "V" edge to prevent spillage, drain, paper towel dispenser, soap dispenser and splash mounted gooseneck faucet.

Eagle Hand Sink, model HSA-10-FDPS. Features are the same as #HSA-10-FDP, plus stainless steel sink skirt.

Eagle Hand Sink, model HSA-10-FLDP. Features are the same as #HSA-10-FDP, plus polymer lever drain.

Eagle Hand Sink, model HSA-10-FODP. Features are the same as #HSA-10-FDP, plus polymer lever drain with overflow.

Eagle Hand Sink, model HSA-10-FWLDP-LRS. Features splash mount gooseneck faucet with wrist handles, towel displenser, soap dispenser, polymer lever drain, and end splashes.



Options / Accessories

- P-trap
- □ Tail piece
- End splashes
- ☐ Front skirt**
- ☐ Side mount wall bracket
- MICROGARD® antimicrobial agent***
- ** Front skirt available only for models HSA-10-FDP and HSA-10-FDPS.
- *** For hand sinks #HSA-10-FDP and #HSA-10-FDPS only.

EAGLE GROUP

100 Industrial Boulevard, Clayton, DE 19938-8903 USA Phone: 302-653-3000 • 800-441-8440 • Fax: 302-653-2065 www.eaglegrp.com www.eaglemhc.com

For custom configuration or fabrication needs, contact our SpecFAB® Division. Phone: 302-653-3000 • Fax: 302-653-2065 • e-mail: quotes@eaglegrp.com

Item No.:	
Project No.:	
S.I.S. No.:	

Hand Sinks* with Towel and/or **Soap Dispenser**

MODELS:

- ☐ HSA-10-FDP
- ☐ HSA-10-FDPS
- ☐ HSA-10-FLDP
- ☐ HSA-10-FODP
- ☐ HSA-10-FWLDP-LRS

Design & Construction Features

- Heavy gauge type 304 stainless steel all-welded construction.
- Inverted "V" edge rim retards spillage.
- Backsplash with a 2" (51mm) return on a 45° angle.
- ½" (13mm) NPS water inlet, 1½" (38mm) NPS drain outlet.
- Unique deep-drawn positive-drain bowl assures complete drainage to meet the most stringent health code requirements.
- All-welded towel dispenser features hinged top assembly, sight window to visually inspect towel level, quick-fill soap dispenser, and is designed to accommodate 4" x 10" (102 x 254mm) C-fold disposable paper towels.
- · Comes with mounting bracket to facilitate wall mount installation.

Non-electric. For hand sinks with electric soap dispenser and faucets, see spec sheet #20.42.

For hand sinks with deck-mounted soap dispensers, see spec sheets #EG20.05 and #EG20.07.







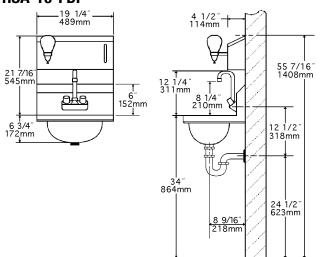
EG20.41 Rev. 06/24



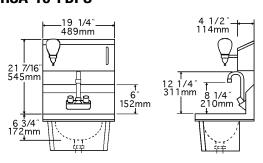
Item No.:	
Project No.:	
S.I.S. No.:	

Hand Sinks with Towel and/or Soap Dispensers

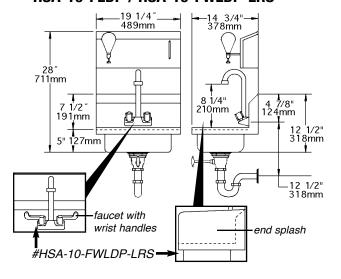
HSA-10-FDP



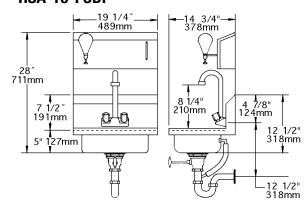
HSA-10-FDPS



HSA-10-FLDP / HSA-10-FWLDP-LRS



HSA-10-FODP



		<u>bowl size</u>		<u>overall size</u>		l	
	includes towel dispenser,	width x length x depth		width x length x height		weight	
model #	soap dispenser, and	in.	mm	in.	mm	lbs.	kg
HSA-10-FDP	faucet, basket drain	9¾" x 13½" x 6¾"	248 x 343 x 173	14¾" x 19¼" x 28¼"	376 x 489 x 718	29	13.2
HSA-10-FDPS	faucet, skirt, basket drain	9¾" x 13½" x 6¾"	248 x 343 x 173	14¾" x 19¼" x 30"	376 x 489 x 762	29	13.2
HSA-10-FLDP	faucet, polymer lever drain	10" x 14" x 5"	254 x 256 x 127	14¾" x 19¼" x 28"	376 x 489 x 711	32	14.5
HSA-10-FODP	w/overflow	10″ x 14″ x 5″	254 x 256 x 127	14¾" x 19¼" x 28"	376 x 489 x 711	30	13.6
HSA-10-FWLDP-LRS	faucet w/wrist handles, poly lever drain, end splashes	10″ x 14″ x 5″	254 x 256 x 127	14¾" x 19¼" x 28"	376 x 489 x 711	30	13.6

EAGLE GROUP

100 Industrial Boulevard, Clayton, DE 19938-8903 USA Phone: 302-653-3000 or 800-441-8440 • Fax: 302-653-2065

www.eaglegrp.com • www.eaglemhc.com

Printed in U.S.A. ©2024 by Eagle Group

Rev. 06/24